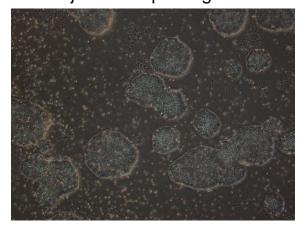
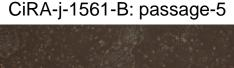
【CiRA-j-1561】 Morphology of iPSC colonies

CiRA-j-1561-A: passage-5




CiRA-j-1561-C: passage-4

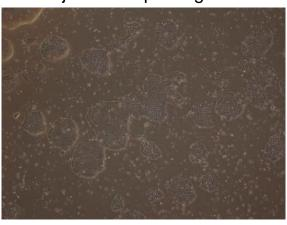




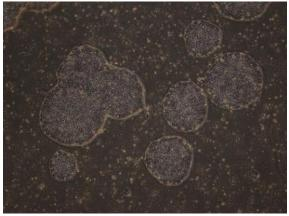
CiRA-j-1561-D: passage-5



CiRA-j-1561-E: passage-3



CiRA-j-1561-F: passage-5



No photo

(All images were captured at 4x magnification)



This project was supported by AMED, Japan Agency for Medical Research as a research program of "Fundamental research of promote establishment of disease-specific iPS cells".